CAMDEN POLICE DEPARTMENT

QUARTERLY REPORT: April—June 2024

PATROL DIVISION

ARRESTS MADE — 145
WARRANTS SERVED — 77
CALLS FOR SERVICE — 3,520
COLLISIONS — 147
INCIDENT REPORTS — 376
UTT'S ISSUED — 679

WARNINGS ISSUED — 562 ARREST WARRANTS ISSUED — 14

SPECIAL PROPERTY CHECKS

KENDALL PARK — 80 BOYKIN PARK — 96 KIRKWOOD PARK — 43

Code Enforcement

THERE WERE 139 ENFORCEMENT ACTIONS
TAKEN FOR VIOLATION OF TRUCK ROUTE DURING
THIS QUARTER.

SRO's

SRO officers have covered summer classes at their schools and attended this years SRO conference. June they have supplemented patrol on shifts.

ADMINISTRATION DIVISION

In-House Reports — 39
New Evidence Cases — 58
New Evidence Items—174
Evidence Cases Closed — 51

Investigations

CLOSED CASES — 775

ARREST WARRANTS ISSUED — 54

NARCOTICS

DURING THE FOURTH QUARTER OF THE YEAR
THER WAS 1 REPORTED OVERDOSE AND
ZERO DEATHS

FLOCK
1 LOCATED

Interesting

DURING THE MONTH OF JUNE, OFFICER CADET CHARLES HERRINGTON WON THE CLIFFORD A. MOYER AWARD FOR HIS ACADEMY CLASS. THIS IS FOR HIGHEST MARKSMANSHIP SCORES OF HIS CLASS.



HOT TOPICS

TOP COLLISION LOCATIONS:

- 1) Dekalb St and Springdale Dr with 9 collisions
- 2) Broad St and Century Blvd with 7 collisions
- 3) Broad St and Knights hill Rd with 6 collisions



Cambra

Fire Quartly Report

Total Calls: 591						
Medical Calls 290						
Service Calls	120					
Fire Alarms	56					
Accidents	88					
Fire	37					

Home Property Saved 2,401,000.00

FROM THE DESK OF THE CHIEF

Camden Fire Department was named a 2023 Fire Safe South Carolina community.

5 members attended SC Fire Fighters Assn. Conference.

Training

Average Monthly Training
Per Staff Member
35 Hours

Staff Certifications

21- EMR Certified
3- FLAG Certified
3- Traffic IM Certified
4-Building Const.
2- Pump Ops.

Q-4 23-24 April- June

Fire Prevention

Inspections	91
Violations	32
Corrected at Follow up	19
Plans Reviews	3
Child Safety Seats Installed	29
Public Education Events	6
Smoke Alarms Installed	84
Mobile Food Inspections	12





Sanitation

- 1030 tons of commercial garbage hauled to landfill
- 599 tons of yard trash hauled to landfill
- 736 tons of residential garbage hauled to landfill
- 73 tons of recycling material hauled to Sonoco recycling facility
- Over 7,800 residents served weekly



PUBLIC UTILITIES W

Water/Sewer Lines

- Cut all water R.O.W.'s
- Cut all sewer R.O.W.'s
- Changed out 40 + water meters
- Repaired 30 water main breaks
- Responded to 150 + service calls
- Replaced 1 fire hydrant
- 750 + utility locates completed

Water Treatment Plant

- Produced 201,240,000 gallons of finished water
- Ran 9 UCMR samples
- Ran 72 distribution samples
- Hauled 172.6 tons of sludge

Wastewater Treatment Plant

- Treated 178,024,000 gallons of water
- Decanted holding tanks in preparation for future land application of biosolids
- Hosted tours for SCDHEC and DPH



PUBLIC UTILITIES

Electric

84 trees removed

80+ security lights repaired

1000+ utility locates

5 broken poles replaced

40 connections made in Shadowbrook, Rapid Run, and Meadowsprings Subdivisions.

20 + security lights installed

Installed 2200 ft. of #2 primary overhead wire

Completed the installation of electrical service to Broomsedge on Red Hill Rd.

4 primary/secondary undergrounds repaired

Repaired 9 yard lights in Hampton
Park

4+ miles of primary electric lines pruned





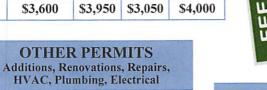
BUILDING DEPARTMENT



		EW RESID ER OF NEW		
FY 22-23	128			
FY 23-24	Q1	Q2	Q3	Q4
	58	60	68	37
	VALUE	OF CONSTI	RUCTION	
FY 22-23	\$24,461,420			
FY 23-24	Q1	Q2	Q3	Q4
	\$21,347,684	\$22,307,599	\$25,758,936	\$10,492,323
	1	PERMITS FE	ES	
FY 22-23	\$125,142			
FY 23-24	Q1	Q2	Q3	Q4
	\$143,270	\$155,253	\$162,905	\$101,057
	WATI	ER CAPACIT	TY FEES	
FY 22-23	\$113,600			
FY 23-24	Q1	Q2	Q3	Q4
	\$109,200	\$109,200	\$130,200	\$67,200
	SEWI	ER CAPACIT	Y FEES	
FY 22-23	\$171,100			
FY 23-24	Q1	Q2	Q3	Q4
	\$200,812.50	\$196.875	\$244,126	\$126,000
		INSPECTIO	NS	
FY 22-23	1,024			
FY 23-24	Q1	Q2	Q3	Q4
	610	649	602	721

0	NEW Includes M	COMME ajor Reno		
FY 22-23	8			
FY 23-24	Q1	Q2	Q3	Q4
	4	1	1	0
	VALUE OF	CONSTRU	CTION	
FY 22-23	11,073,736			
FY 23-24	Q1	Q2	Q3	Q4
	\$4,420,849	\$183,127	\$480,981	0
	PER	MITS FEES	3	
FY 22-23	\$49,883			
FY 23-24	Q1	Q2	Q3	Q4
	\$23,154.5	\$1,190	\$4,962	0
	WATER O	CAPACITY	FEES	
FY 22-23	\$13,200			
FY 23-24	Q1	Q2	Q3	Q4
	\$5,170	0	0	0
	SEWER C	CAPACITY	FEES	
FY 22-23	\$57,427			
FY 23-24	Q1	Q2	Q3	Q4
	\$43,680	\$8,325	\$10,125	0
	INS	PECTIONS		
FY 22-23	144			
FY 23-24	Q1	Q2	Q3	Q4
	15	35	38	20

	RE-INSP	ECTION	FEES	
FY 22-23	\$0			
FY 23-24	Q1	Q2	Q3	Q4
	72	79	61	80
	\$3,600	\$3,950	\$3,050	\$4,000



FY 22-23	684			
FY 23-24	Q1	Q2	Q3	Q4
	202	289	188	162

 OCCUPANCY PERMITS

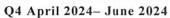
 FY 22-23
 35

 FY 23-24
 Q1
 Q2
 Q3
 Q4

 8
 16
 17
 8

FAÇA	ADE	GR	ANT	S
FY 22-23	12			
FY 23-24	Q1	Q2	Q3	Q4
	2	0	0	0

SIG	N PE	RM	ITS	
FY 22-23	22			
FY 23-24	Q1	Q2	Q3	Q4
	8	3	12	8





BUILDING DEPARTMENT

DE		SIDENTI MENT IM		EES	Parestonia	
					DEV	VE
	NUMBE	ER OF PR	OJECTS			
FY 23-24	Q1	Q2	Q3	Q4		N
		29	65	37	FY 23-24	
PAR	KS RECE	REATION	IMPACT	FEE		
					FIRI	EI
FY 23-24	Q1	Q2	Q3	Q4		
		\$99,934	\$223,990	\$137,502	FY 23-24	
FIR	E PROT	ECTION I	MPACT	FEE		
					MUNIO	CII
FY 23-24	Q1	Q2	Q3	Q4		
		\$35,670	\$79,950	\$45,510	FY 23-24	
MUNI	CIPAL F	ACILITE	S IMPAC	T FEE		
						7
FY 23-24	Q1	Q2	Q3	Q4		
		\$11,542	\$25,870	\$14,726	FY 23-24	
	TOTA	L IMPAC	T FEES			
FY 23-24	Q1	Q2	Q3	Q4	Impac	t
		\$147,146	\$329,810	\$197,738	Fees	

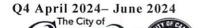
COMMERCIAL DEVELOPMENT IMPACT FEES					
	NUMBE	R OF PRO	OJECTS		
FY 23-24	Q1	Q2	Q3	Q4	
		1	0	0	
FIRE	PROTE	CTION I	MPACT	FEE	
FY 23-24	Q1	Q2	Q3	Q4	
		\$1,026	0	0	
MUNIC	CIPAL FA	CILITE	S IMPAC	CT FEE	
FY 23-24	Q1	Q2	Q3	Q4	
		\$860	0	0	
TOTAL IMPACT FEES					
FY 23-24	Q1	Q2	Q3	Q4	
		\$1,886	0	0	



On October 25, 2023, Camden City Council adopted Ordinance No. 2023-027, implementing development impact fees on new construction permits within the City of Camden. Beginning October 25, 2023 the city began collecting impact fees for the following categories:

- Parks and Recreation Impact Fee
- Fire Protection Impact Fee
- Municipal Facilities Impact Fee





CAMDEN ARCHIVES & MUSEUM 4TH QUARTER APRIL — JUNE 2024

Exhibits / Programs

 New exhibits: 3 (AACC, Archives)

Programs: 2 (Archives)

Attendees: 37

Collections

• Items donated: 269

Items/folders

catalogued: 1,257

Visitation

Total visitation: 761

• States represented: 25

Foreign countries: 3

Tourists: 60%

<u>Aberdeen</u>

Tours conducted: 39

• Visitors: 108



REVOLUTIONARY WAR — VISITOR CENTER —

CAMDEN, SC

EXHIBIT GUESTS

APRIL - 1710

May - 1749

JUNE - 1765

10 RWVC PROGRAMS
15 PARTNER EVENTS
15 RENTALS
2879 GUESTS

DEMOGRAPHIC

Breakdown*

Kershaw County - 10%

South Carolina - 36%

OTHER STATES - 54%

Programs

3 Lunch & Learns
7 Special Events
4 Schoolgroups

4th Quarter 2023-24





Tourism Department 4th Quarter 2023-2024



Monthly E-Blast 6,523 Subscribers

SCPRT Co-Op Social Media Posts



Instagram
Facebook
Youtube
SCPRT Website







Print Advertisements

Columbia Metropolitan - 100,000 circulation South Shore - Southern Travel - 270,000 circulation

Our State - 3 EBlasts - 100,695 Recipients

SC Living - 620,000 circulation











6 Statewide Billboards - 12,880,194 impressions















Instagram
Reach - 5,868 & Engagement 294

